

Kapsch TrafficCom

## Investor Presentation.

September 2019.

## Kapsch TrafficCom.

At a glance.





## **Provider of Intelligent Mobility Solutions**

- Tolling (Electronic Toll Collection – ETC)
- Mobility

   (Intelligent Mobility Solutions –
   IMS)



#### Solid financial parameter

- Revenues: EUR 738 mn
- EBIT: EUR 57 mn
- Sustainable dividend policy: Base dividend of EUR 1.—

Fiscal year: April 1 – March 31

#### Global player

- About 5,000 employees
- Presence in >30 countries
- References in >50 countries



## Listed at Vienna Stock Exchange

- IPO in 2007
- Free float 36.7%



## Relevant mega trends & drivers for the ITS industry...



... and how Kapsch TrafficCom addresses them.

#### Financing transportation networks.

Road infrastructure needs to be maintained and expanded.

According to a study by McKinsey Global Institute, around US\$ 900 billion must be invested annually in road infrastructure worldwide to keep pace with expected economic growth.

#### Mobility.

Mobility is a basic human need and an important prerequisite for the functioning of a market economy.

As prosperity increases, so does the volume of traffic.

This increases the demands placed on transportation systems.

#### **Technology and concepts.**

Radical change in transport industry with new technologies and concepts, e.g. e-mobility, Mobility as a Service (MaaS), connected vehicles, big data-based applications.

#### Urbanization.

Share of people living in cities is rising:

Since 2007: > 50% by 2030: > 60% Urban population:

Today: 4.2 billion by 2030: 5.2 billion

#### **Environmental protection.**

Air pollution has significant effects on human health, impacts vegetation and ecosystems, contributes to climate change and damages materials and buildings.

Road traffic plays an important role here.

#### Change of the ITS industry.

Convergence of the various ITS market segments calls for intelligent, holistic mobility solutions.

#### Kapsch TrafficCom's approach.

Help deal with traffic flows more efficiently by:

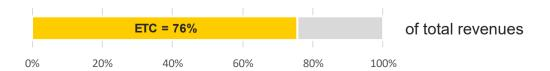
- collecting charges for the use of road infrastructure (ETC segment),
- managing traffic (IMS),
- applying traffic safety and security solutions (IMS).
- expanding from ITS to intelligent, holistic mobility solutions (both segments).

We want to make road traffic safer, more reliable, more efficient and more convenient, while reducing the environmental impact.

## Reporting segments.

Tolling (Electronic Toll Collection, ETC).





#### **Electronic toll collection**

- Multi-lane free-flow
- Managed lanes (tolled)
- Mobile tolling
- eVignette

#### Plaza tolling

- > Stand-alone manually operated tolling plazas
- Plaza tolling systems combined with electronic toll collection

#### City tolling

- > Static city toll
- Situation-dependent road pricing

#### Tolling as a service (TaaS)

- European Electronic Toll Service (EETS)
- > Tolling services for passenger cars

#### Components **Implementation**

In-vehicle Road-side Integration

Subsystems

Toll stations Enforcement stations Back office

Integration

End-to-end solutions as a one-stop shop

Complete turnkey systems

#### **Operation**

Consulting

Technical operation

Commercial operation

#### **Key financials**

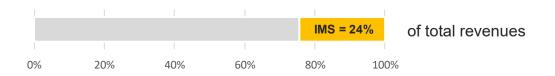
	All figures in EUR mn unless otherwise stated	2016/17	2017/18	2018/19	+/-	
	Revenues	468.4	521.6	558.4	7%	
	Implementation	96.6	138.9	190.5	37%	
	Operation	269.0	278.1	264.4	-5%	
	Components	102.6	104.7	103.5	-1%	
	EBIT	65.5	53.5	64.9	21%	
	EBIT margin	14.0%	10.3%	11.6%	1.4%p	

Sep 2019 | Investor Presentation

## Reporting segments.

Intelligent Mobility Solutions (IMS).





#### **Traffic management**

- Highway traffic management
- Urban traffic management
- Reversible roadways
- Managed lanes
- Tunnels and bridges

#### **Traffic safety & security**

- > Road safety enforcement
- Commercial vehicle enforcement
- > Electronic vehicle registration

#### **Connected mobility**

- > V2X communication technology
- Connected mobility platform

#### **Smart urban mobility**

- > Access management
- Smart parking
- Mobility as a Service (MaaS)

#### Broad set of solutions and services addressing different aspects of traffic/mobility.

- Some offerings are already fairly mature (e.g. traffic management).
- Others are investments into future growth (e.g. connected mobility).

#### Different revenue split than in ETC.

- Implementation of software and hardware has higher share.
- Operation revenues represent mainly technical operations.
- Potential to increase recurring revenues (mid-term to long-term).

Key financials				
All figures in EUR mn unless otherwise stated	2016/17	2017/18	2018/19	+/-
Revenues	180.0	171.6	179.4	5%
Implementation	87.5	83.4	80.8	-3%
Operation	80.4	78.9	86.4	10%
Components	12.1	9.3	12.2	31%
ЕВІТ	-5.4	-3.4	-7.9	-132%
EBIT margin	-3.0%	-2.0%	-4.4%	-2.4%p

## System integrator with in-house production.

Hardware and software.



#### In-vehicle products

- 5.8 GHz DSRC transponders/onboard units
- 5.9 WAVE/5G DRSC on-board units
- 915 transponders
- RFID-63 passive transponders
- SOURCE ON SOURCE ON SOURCE OF SOU

#### Radio frequency (RF) field products

- 5.8 CEN DSRC transceivers
- 5.9 WAVE/5G DSRC transceivers
- > 915 readers
- RFID-63 readers
- Handheld & desktop transceivers and readers









#### Video and sensor products

- ANPR cameras
- Image processing suite
- Vehicle detection and classification systems







#### **Traffic management products**

EcoTrafiX™ controller



## Software platforms to be customized (selection)

#### **Tolling**

- Back office
- Kapsch Mobile CRM

#### **Traffic management**

- DYNAC®
- EcoTrafiX<sup>™</sup> suite

#### **Connected mobility**

Kapsch Connected Vehicle Software Suite

#### **Mobility as a Service**

FluidHub

## Tolling extended to intelligent mobility solutions.

Kapsch TrafficCom – reducing the risk profile: less dependent on few large customers.

2007/08 (IPO)
---------------

- Mainly tolling business
- Only a few customers
- Very limited traffic management activities
- Business in Europe. Australia and Chile

#### 2012/13

- Mainly tolling business
- Strong ETC growth driven by a few largescale customers
- Little non-ETC business
- > In total <200 customer projects
- Growing share of business in the Americas

#### Today

- Mainly tolling business
- Customer base significantly diversified (also within ETC)
- Non-ETC portfolio massively expanded
- > ETC still the growth driver but non-FTC business gains relevance
- In total >1.200 customer projects
- Global player

### In the 2020s

- FTC and traffic management business expand further
- Intelligent mobility solutions, e.a.
  - Smart urban mobility
  - Connected mobility

grow rapidly and represent a substantial part of the business

New husiness models

New/additional

New/additional

customers

solutions

**Operational** excellence

### USP.

What makes Kapsch TrafficCom unique?

- Ability to develop tailored solutions proven track record
- Close to our customers
- Domain know-how
- Broad variety of technologies, prime quality
- Integrated, one-stop-shop
- Only real global player in ETC
  - Best practice
  - Risk diversification
- > A leading position in our core business
- Size and financial stability
- Listed (transparence, access to capital)
- > No principal-agent-conflict as one main shareholder is the CEO.







## Financial results.

Q1 2019/20.

### Q1 2019/20.



#### Highlights.

- Year-on-year revenue growth (+18%) up to EUR 186.2 million.
- > EBIT fell to EUR 4.6 million (previous year: EUR 7.1 million).
- > As in the previous year: A weaker first half-year should be followed by a strong second half-year.
- > First-time application of IFRS 16.
- Germany: Notices of termination received for both projects regarding the infrastructure charge ("passenger vehicle toll").
- Alfredo Escribá new CTO since May 1, 2019.

## Revenues **EUR 186.2 mn**

Previous EUR 158 mn year +18%

## **EBIT**

**EUR 4.6 mn** 

Previous EUR 7 mn year \_36%

## **EBIT** margin

2.4%

Previous 4.5% year -2%p

## **EPS**

**EUR 0.19** 

Previous EUR 0.21 year \_9%

### **IFRS 16.**

Overview.



#### IFRS 16 "Leases".

- > Specifies the recognition, measurement, presentation as well as disclosure requirements with regard to leases in financial statements.
- As for Kapsch TrafficCom, this mainly relates to: buildings, motor vehicles, and IT equipment.

Rights of use arising from leasing agreements are capitalized (tangible assets), and lease liabilities are shown separately on the liabilities side of the balance sheet.

Lease expenses recorded previously (other operating expenses) are replaced by a depreciation of the assets from leasing and an interest component (which flows into the financial result).

#### Impact in fiscal year 2019/20.

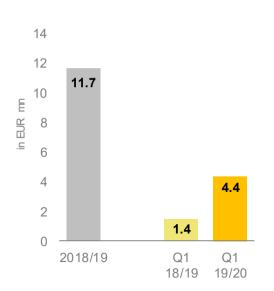
- Balance sheet total and net debt increase significantly.
- Equity ratio decreases.
- > EBITDA goes up (depreciation of the assets from leasing).
- Slightly positive effect on the EBIT (in the extent of the interest component, shown in the financial result).
- Slightly negative effect on pre-tax earnings and profit for the period.

## Q1 2019/20.

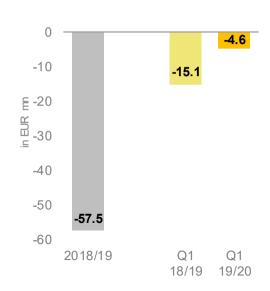
Other key financials.





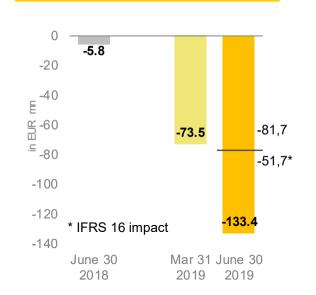


#### Free cash flow

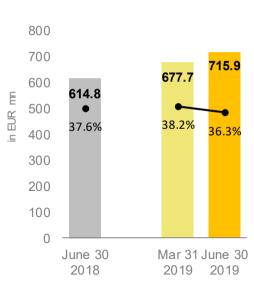


> Free cash flow significantly improved because of the reduced, albeit continued, increase in working capital.

#### Net cash/debt



## Balance sheet total and equity ratio



IFRS 16 impact on net debt and total assets (as of June 30, 2019: increase by EUR 51.7 million and EUR 51.5 million, respectively).

## Outlook & medium-term goals.



#### Outlook 2019/20

- Revenues and EBIT (excl non-recurring items) both: +5%
- > Slow start into the fiscal year, stronger H2

#### Revenues (medium-term)

- > Growing in both segments
- > Grow stronger than the market
- > Higher growth rates for IMS in the long run

#### **EBIT margin** (medium-term)

- > ETC: comfortably >10%
- > IMS: in good environment, 8% possible
- > Group: > 10%



### Dividends.



#### **Dividend policy\***

- > At least the higher of 1/3 of the earnings per share (EPS) and EUR 1.
- Depending on economic development, the market environment and capital needs for upcoming projects, the dividend payment can be higher or lower. ...
- > ... However, within a reference period of 3 years, the company aims at paying out an average annual dividend of at least EUR 1.

#### **Dividend payouts**

2016: EUR 1.50 (EPS 2015/16: 2.39)

2017: EUR 1.50 (EPS 2016/17: 3.35)

2018: EUR 1.50 (EPS 2017/18: 2.21)

2019: EUR 1.50 (EPS 2018/19: 3.68)



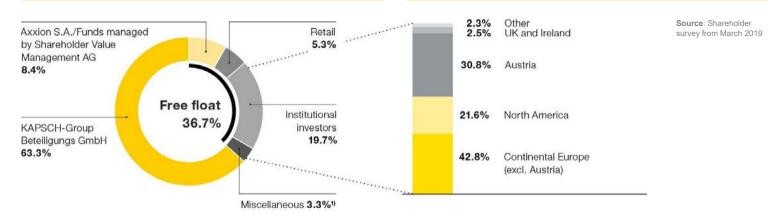
<sup>\*</sup> As of November 29, 2016.

## Kapsch TrafficCom share.



#### Shareholder structure

#### Institutional investors by region



<sup>1)</sup> Trading positions and unidentified shareholders.

#### **Basic information**

- Listed in Prime Market segment at the Vienna Stock Exchange since 2007
- > 13 million shares
- Coverage by: Erste Group, Kepler Cheuvreux, ODDO Seydler Bank/FMR, Raiffeisen Centrobank

#### Select events

November 20, 2019 H1 2019/20 results

February 18, 2020 Q1-Q3 2019/20 results

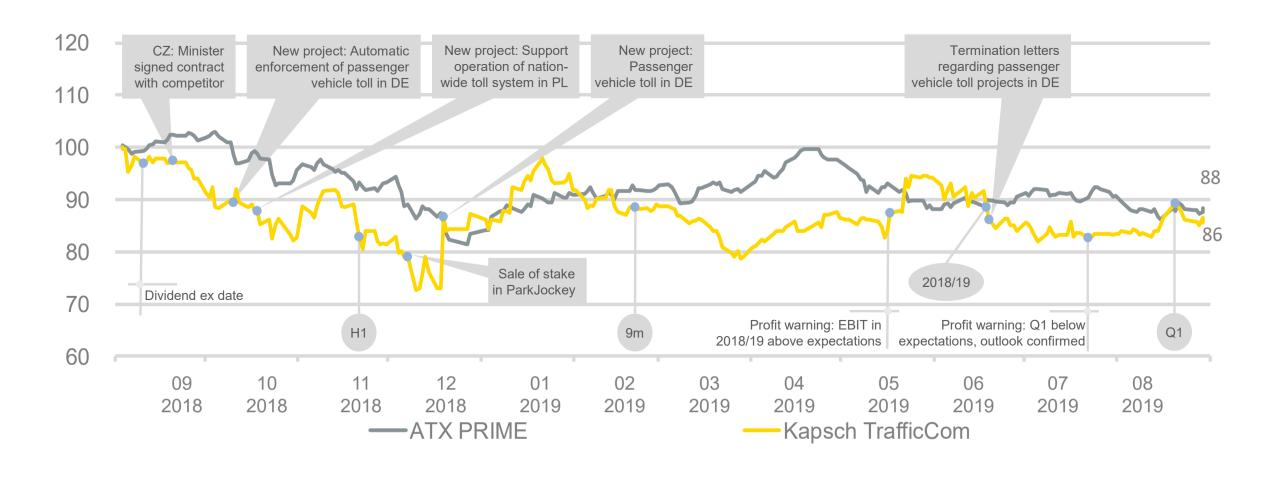
More information: <a href="https://www.kapschtraffic.com/ir">www.kapschtraffic.com/ir</a>



## Share price development (last 12 months).



Kapsch TrafficCom and ATX Prime.



### Disclaimer.



This presentation is made by Kapsch TrafficCom AG ("Kapsch TrafficCom") solely for use at this presentation. It is furnished to you solely for your information and its content may not be copied, distributed, disclosed or otherwise be made available, directly or indirectly, to any other person by any recipient, or published, in whole or in part, for any purpose.

The facts and information contained herein are as up to date as is reasonably possible and are subject to revision in the future. Neither Kapsch TrafficCom nor any of its respective directors, officers, employees or advisors nor any other person makes any representation or warranty, express or implied, as to the accuracy, completeness or fairness of the information or opinions contained in this presentation. Neither Kapsch TrafficCom nor any of its respective directors, officers, employees and advisors nor any other person shall have any liability whatsoever for loss howsoever arising, directly or indirectly, from any use of this presentation.

Whilst all reasonable care has been taken to ensure that the facts stated herein are accurate and that the opinions contained herein are fair and reasonable, this document is selective in nature and is intended to provide an introduction to, and overview of, the business of Kapsch TrafficCom. Where any information and statistics are quoted from any external source, such information or statistics should not be interpreted as having been adopted or endorsed by Kapsch TrafficCom as being accurate. We have not independently verified market data provided by third parties or industry or general publications.

This presentation contains forward-looking statements, based on the beliefs and assumptions currently held by the management of Kapsch TrafficCom, which are expressed in good faith and are in its opinion, reasonable. These statements may be identified by words such as "expectation" or "target" and similar expressions, or by their context. Forward-looking statements involve known and unknown risks, uncertainties and other factors, which may cause actual results, financial condition, performance, or achievements of Kapsch TrafficCom, or results of our industry generally, to differ materially from the results, financial condition, performance or achievements expressed or implied by such forward-looking statements.

Given these risks, uncertainties and other factors, recipients of this document are cautioned not to place undue reliance on these forward-looking statements. Kapsch TrafficCom disclaims any obligation to update these forward-looking statements to reflect future events or developments.

This presentation does not constitute or form part of any offer or invitation to sell or issue, or any solicitation of any offer to purchase or subscribe for, any securities of Kapsch TrafficCom in any jurisdiction in which such solicitation, offer or sale would be unlawful, nor shall part, or all, of this presentation form the basis of, or be relied on in connection with, any contract or investment decision in relation to any securities. Any such offers will only be made when a prospectus is published.

This document is directed only at persons (i) who are outside the United Kingdom or (ii) who have professional experience in matters relating to investments falling within Article 19(5) of the Financial Services and Markets Act 2000 (Financial Promotion) Order 2005 (as amended) (the "Order") or (iii) who fall within Article 49(2)(a) to (d) ("high net worth companies, unincorporated associations etc.") of the Order (all such persons together being referred to as "Relevant Persons"). Any person who is not a Relevant Person must not act or rely on this presentation or any of its contents. Any investment or investment activity to which this presentation relates is available only to Relevant Persons and will be engaged in only with Relevant Persons.

The shares have not been and will not be registered under the U.S. Securities Act of 1933, as amended, or any U.S. state securities law.

The distribution of this presentation in other jurisdictions may be restricted by law and persons into whose possession this presentation comes should inform themselves about, and observe, any such restrictions. By accepting this presentation you agree to be bound by the foregoing instructions and restrictions.





# Thank you for your attention.

#### Kapsch TrafficCom

Kapsch TrafficCom AG Am Europlatz 2 1120 Vienna, Austria

P: +43 50 811 - 0

ir.kapschtraffic@kapsch.net

www.kapschtraffic.com/ir

#### Plassa Note

The content of this presentation is the intellectual property of Kapsch TrafficCom AG and all rights are reserved with respect to the copying, reproduction, alteration, utilization, disclosure or transfer of such content to third parties. The foregoing is strictly prohibited without the prior written authorization of Kapsch TrafficCom AG. Product and company names may be registered brand names or protected trademarks of third parties and are only used herein for the sake of clarification and to the advantage of the respective legal owner without the intention of infringing proprietary rights.





## Appendix.

References and recent major projects.

### References in more than 50 countries.



#### Global

All figures in EUR mn unless otherwise stated	2018/19	% of total
Revenues	737.8	
thereof ETC	558.4	76%
thereof IMS	179.4	24%

## **EMEA**

All figures in EUR mn unless otherwise stated	2018/19	% of total
Revenues	431.1	58%
thereof ETC	334.3	45%
thereof IMS	96.8	13%

#### **APAC**

All figures in EUR mn		%
unless otherwise stated	2018/19	of tota
Revenues	53.3	7%
thereof ETC	49.7	7%
thereof IMS	3.6	0%

#### **Americas**

All figures in EUR mn unless otherwise stated	2018/19	% of tota
Revenues	253.4	34%
thereof ETC	174.5	24%
thereof IMS	79.0	11%



Sep 2019 | Investor Presentation

Road safety and traffic management in Zambia.

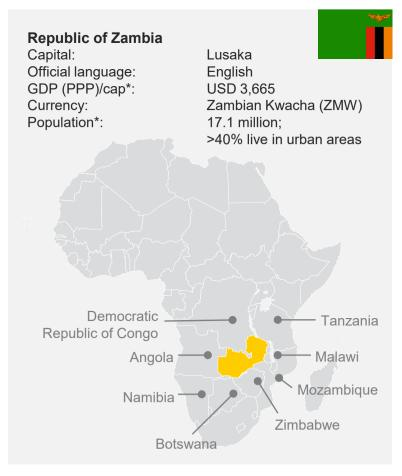
#### **About the project**

- Nation-wide concession contract to improve road safety and traffic management.
- Main components:
  - Vehicle inspection,
  - Vehicle registration,
  - Speeding fines and other traffic-related infringements.
- Term: 17 years starting from January 1, 2018.

#### **Organizational & financial**

- > Joint venture (JV) with local partner Lamise Trading (49%).
- > Full consolidation since September 2018 (before: at equity).
- > JV's expected average revenues for 3 years: EUR 90 110 million.





\*Source: World Bank (Data for 2017)

Nation-wide tolling system in Bulgaria.

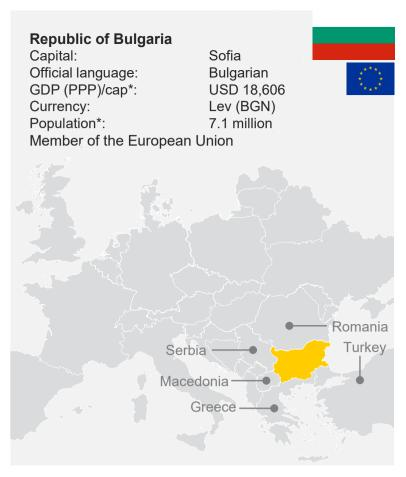
#### **About the project**

- Implement nation-wide tolling system, start: 01/2018
  - Satellite technology for trucks over 3.5 tons,
  - eVignette for passenger cars.
- Tolls collected on all class I, II, and III roads, (all paved roads, no cities).
- Some details:
  - 500 terminals for registering and issuing eVignettes,
  - 100 enforcement vehicles, 100 weigh-in-motion facilities, 100 tolling gantries.
- Term: eVignette finished 12/2018, truck tolling to be concluded in 2019.
- Kapsch TrafficCom's 6<sup>th</sup> nation-wide toll collection system in Europe (after Austria, Switzerland, Poland, the Czech Republic, and Belarus).

#### **Financial**

Total project volume of about EUR 76.6 million.





\*Source: World Bank (Data for 2017)

Tolling in Maryland (USA).

#### **About the project**

- Contract to replace and maintain all roadside tolling equipment in the mixed-mode, cash, and express toll lanes under management of the Maryland Transportation Authority.
- The new roadside equipment will include:
  - RFID toll readers,
  - Automated license plate recognition (ALPR) cameras,
  - Scanners in the mixed-mode lanes,
  - Stereoscopic Vehicle Detection and Classification sensors.
- Term: Start in February 2018, replacement of all toll equipment by 2020, six years of subsequent technical operation as well as the option to extend the contract for additional four years.

#### **Financial**

Total project volume of more than EUR 55 million.





Port Authority of New York and New Jersey (USA).

#### **About the projects**

- 1. Tolling (2016)
- Replace the toll collection system at all bridges and tunnels and ongoing system maintenance.
- > Term: Upon completion, maintenance for a 6-year period, with options to extend for up to three 2-year periods.
- Total project volume >EUR 100 million.

#### 2. Traffic Management (2017)

- Design and install an Agency-Wide Advanced Transportation Management Software (ATMS).
- Term: 4-year base term followed by two additional 1-year optional support periods.
- Total project volume >EUR 8 million.



#### Port Authority of New York and New Jersey





Interstate agency





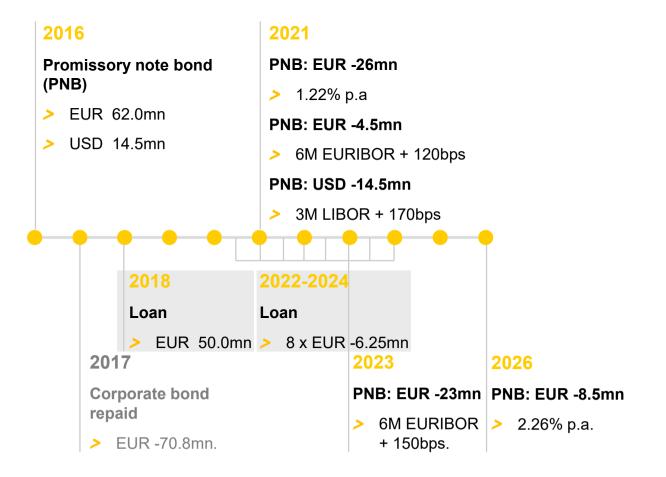


## Appendix.

Miscellaneous.

## Promissory note bond & long-term bank loan.





#### Corner stones of the promissory note bond

- Issued 2016
- Volume: EUR 62mn + USD 14.5mn
- 3 tenors (5/7/10 years)
- > Partially fixed interest, partially variable

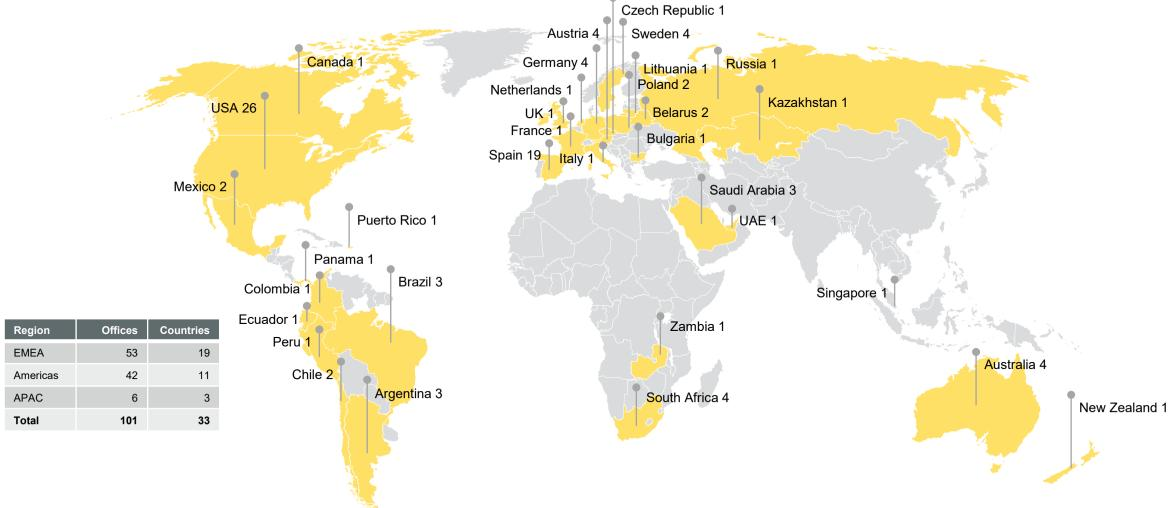
#### Corner stones of the long-term bank loan

- Issued January 2018
- Volume: EUR 50mn
- Term: 6 years
- > Fixed interest: 0.8% p.a.
- Redemption: 2.5 years grace period, then 8 half-year installments

## Ovierview of Kapsch TrafficCom's offices.



As of March 31, 2019.



## Corporate milestones (1).

More than 125 years in the ever-changing electronic industry.



1892

Kapsch founded

Morse telegraph devices

- > Telephones (fixed and mobile)
- Capacitors and dry batteries
- Radios, incl. portable radios
- > TVs (black & white, later color)
- Telecom networks

1995

Contract for the realization of the nationwide Ecopoint System, the world's 1st emissions-based TMS 2002

Kapsch Aktiengesellschaft restructured in:

- Kapsch TrafficCom
- Kapsch BusinessCom
- Kapsch CarrierCom

2007

**IPO of Kapsch TrafficCom** 

Nation-wide ETC system in Czech Republic goes into operation

1991

Toll collection division within Kapsch Aktiengesellschaft

1999

Launch of world's 1st MLFF ETC system for an urban motorway on Melbourne City Link in Australia. 2004

Austria introduces the national truck road user charging system: the worldwide 1st nationwide multi-lane free-flow system on major highways

## Corporate milestones (2).

More than 125 years in the ever-changing electronic industry.



2007

#### **IPO of Kapsch TrafficCom**

Nation-wide ETC system in Czech Republic goes into operation

#### 2011

Capital increase

USA: Selected by E-ZPass Group for new 10 year technology and services contracts

#### 2016

Acquisition of the transportation business of Schneider Flectric

#### 2010

Poland: Contract for implementation and operation of nation-wide tolling system

North America: Acquisition of MARK IV IVHS

#### 2012

Belarus: Contract for implementation and operation of nation-wide tolling system

#### 2017

Zambia: Concession agreement for nation-wide road safety and traffic management

Bulgaria: Nation-wide tolling system

#### 2018

Germany: Contracts for implementation & operation of passenger vehicle toll system + for the automatic enforcement; terminated in 2019.





# We make traffic solutions intelligent.

Why is this so important to us?

- Because we want you to reach your destination quickly, comfortably, and safely.
- Because we want to enable our customers to provide the very best service at a low cost.
- Because we want to protect the environment.